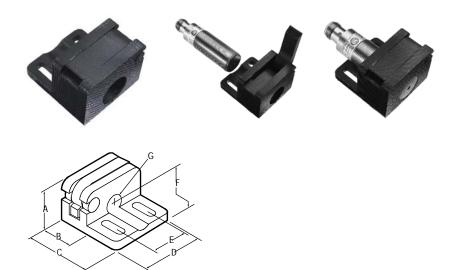
Description	Cat. No.	Used for	Approximate Dimensions [mm (in.)]				
Swivel/Tilt bracket allows ± 10° vertical and 360° rotation adjustment.	60-2649	RightSight	10° Adjustment in each direction  10° Adjustment in each direction  10° Adjustment in each direction  87.0 (3.42)  7.95 50.08 (0.31) (2.0)  28.6 (1.13)  28.6 (1.13) (1.13) (2.0)				
	60-2439	Series 9000 Color Sight LaserSight					
	60-2681	ClearSight 9000					
	60-2619	Series 7000					
	60-2618	Series 6000					
Right angle mounting bracket allows 30° horizontal adjustment.	60-2664	MiniSight 42CA, 42CB	18 (0.70) Dia. 38.1 (1.50) 45.5 (1.79) (1.25)				
	60-2657	RightSight MiniSight 42CA, 42CB	18 (0.70) Dia. 35.8 (1.41) 35.8 (1.67)				
Right angle mounting bracket permits a 360° rotation adjustment. The Cat. No. 60-2513 bracket has mounting hole patterns compatible with the Cat. No. 60-1785.	60-2421 60-2513	Series 9000 ClearSight 9000 ColorSight LaserSight	67.3 (2.65) (2.8) (2.8) (2.8) (2.8) (2.8) (2.7)				

## **Accessories**

## **Snap-Clamp Style Mounting Bracket for Tubular Proximity Sensors**

#### **Description**

The snap-clamp style mounting bracket for tubular inductive proximity sensors provides easy, tool-free installation for 12 and 18 mm barrel diameters. This plastic bracket allows fast, simple installation and removal of the sensor, and is ideal for general purpose applications.



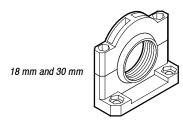
### Approximate Dimensions and Product Selection [mm (in.)]

Sensor Diameter	A	В	С	D	E	F	G	Cat. No.
12 mm	25.3 (0.99)	22.1 (0.87)	39.9 (1.57)	35.5 (1.4)	22.0 (0.87)	8.1 (0.32)	12 mm	871A-SCBP12
18 mm	30.5 (1.2)	22.9 (0.9)	42.9 (1.69)	39.6 (1.56)	26.0 (1.02)	11.2 (0.44)	18 mm	871A-SCBP18

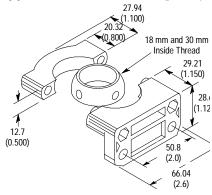
# Mounting Brackets for Tubular Proximity Sensors—Swivel/Tilt Style

#### **Description**

The swivel/tilt mounting bracket provides both axial and 10° tilt adjustment for our 18 mm and 30 mm tubular-style products. It is ideal for convenient mounting and alignment of 873C ultrasonic sensors.



## Approximate Dimensions [mm (in.)]



Note: Each swivel/tilt mounting bracket is supplied with two screws and two locking nuts.

Description	Cat. No.		
30 mm Mounting Bracket	60-2439		
18 mm Mounting Bracket	60-2649		